ACTIVITY SHEETS

EARTH DAY



Nathan Bryon

Ż

Dapo Adeola

AFTER THE EARTH DAY ASSEMBLY

Encourage students to build on what they've learned by completing these activities!

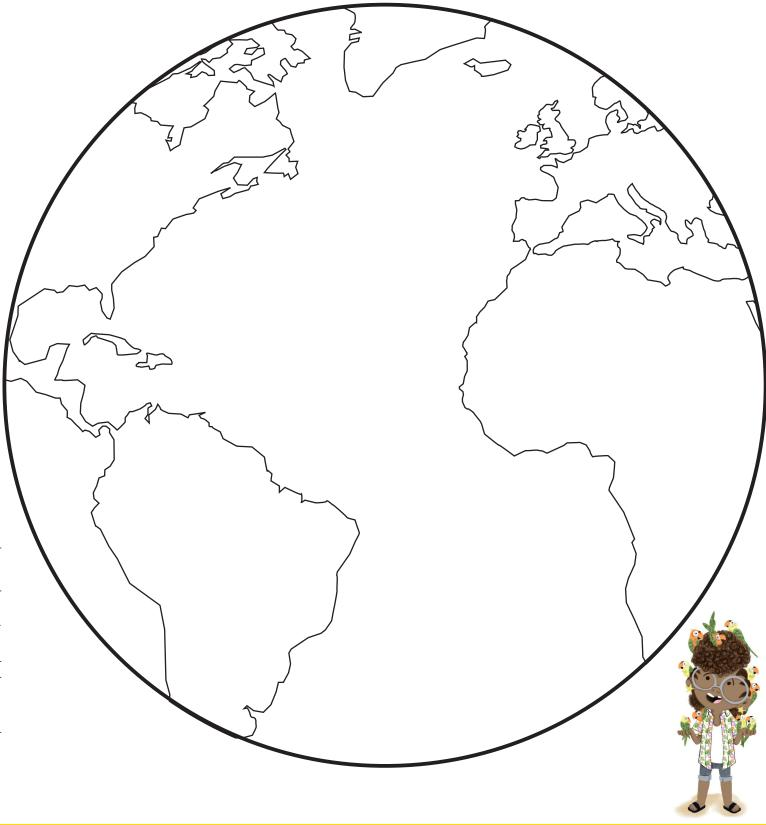
- ✓ Celebrate the Earth
- Create an A-Z of Environmental Issues
- ✓ Discover Your Passion
- ✓ Create Your Five-Step Action Plan

www.puffinschools.co.uk



What do I love about the Earth?

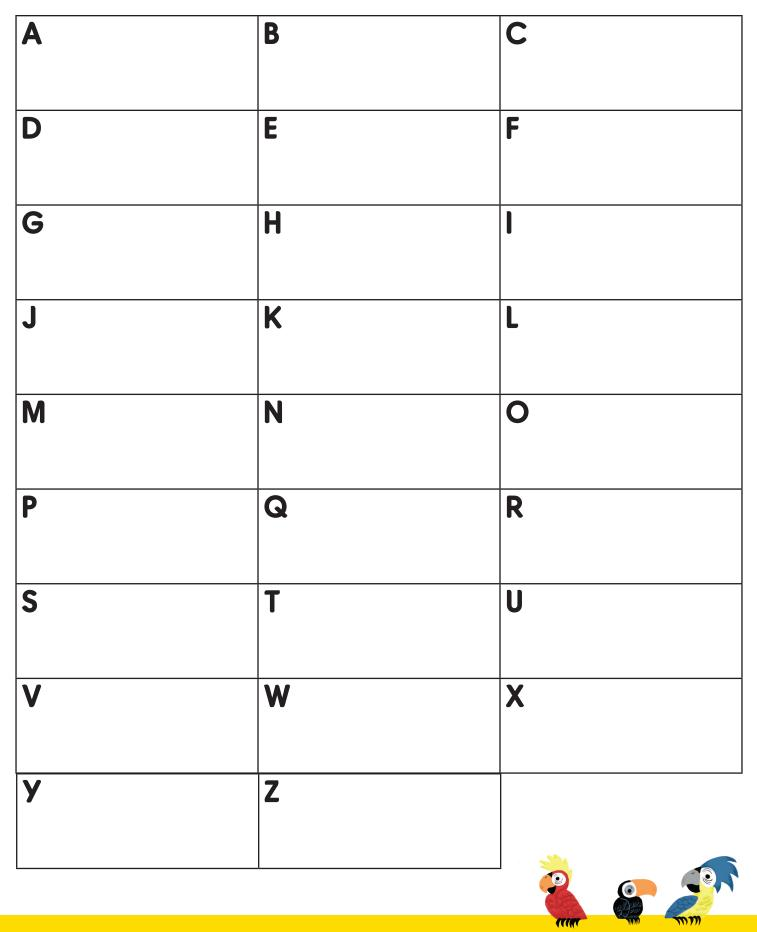
Decorate the Earth template with things you love about the Earth! You might even want to write a poem to celebrate Earth Day.



A-Z of Environmental Issues



Write or draw an environmental issue or endangered creature for each letter of the alphabet. You might have to get creative for the letter 'Z'!



What Global Issues are you passionate about this Earth Day?

Consider some of the issues that you heard about in the Clean Up! Assembly. What are they? Which are you passionate about?

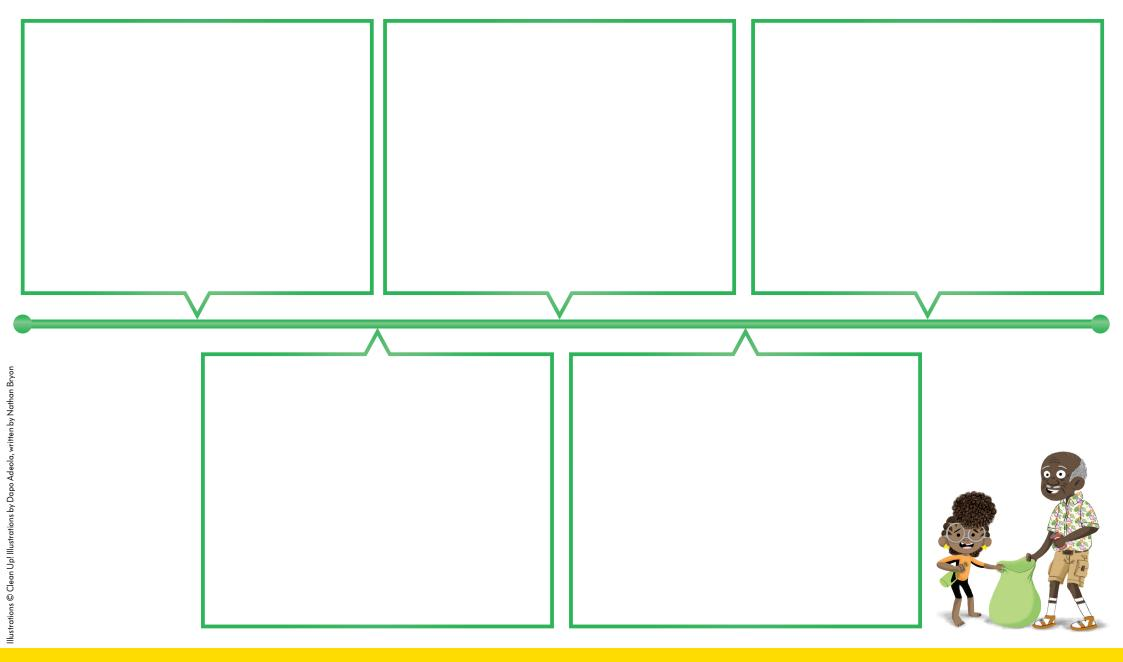


Illustrations © Clean Up! Illustrations by Dapo Adeola, written by Nathan Bryon

Five Point Action Plan

Ż

What FIVE ACTIONS can you take to help protect the Earth and fight for what you are passionate about?



www.puffinschools.co.uk



Suggestions for further activities

- Host an 'Earth Party' design invitations, posters, cakes, costumes and decorations
- Prepare a short speech to persuade others to take action on plastic pollution
- Create a playlist inspired by the Earth
- Create models or sketches of the Earth
- Create different habitats or continents for the different rooms in your school!
- Create a travel scrapbook of places to visit around the world
- Ø Write a list of 'facts' about plastic pollution
- Write a classroom manifesto for how you will protect the Earth
- Find out more about sea creatures in the story: e.g. whales and turtles!
- Assemble your own 'Clean-Up Crew!'
- Come up with creative uses for plastic that you collect in school (or on the beach!)

Additional reading:

The Extraordinary Life of Greta Thunberg and Blue Planet II



www.puffinschools.co.uk